

Product information

Touchpanel

HMI570V HMI570P

















(valid from HMI-version HMI570x-03)

Changes to older versions of this document

Rev. $02 \rightarrow 03$: PC580P removed

Rev. $03 \rightarrow 04$: New front foil, new images, new design line, connectors added

Rev. 04 \rightarrow **05**: Information for disposal of old equipment



Description

Panel with TFT-color touch display

- HMI570V/P 5,7" TFT (320x240 pixel)

Standard configuration:

Ethernet as 2port switch S7-connection (Put/Get) Setup of own and partner IP-addresses and TSAP in VisuStage-project or in HMI-BIOS

to communicate with Siemens.-CPUs via their integrated Profinet/industrial Ethernet interface (allow Put/Get!)

Micro-SD-slot

for Micro-SD-cards up to 8GB (for archives and recipes only)

Status LEDs for Power, Battery, Error, Run

Inserting stripes for Logo and identification (thereby customized adaption possible easy)

Scope of delivery:

- mounting set
- technical information
- brief instruction

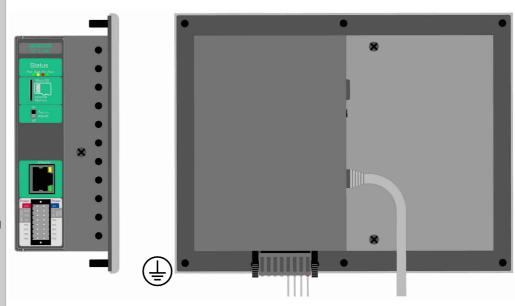
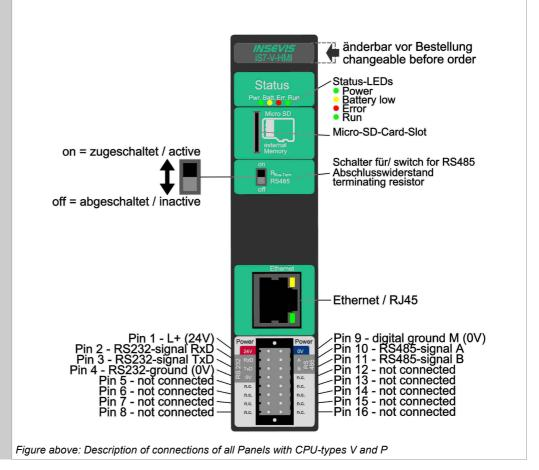


Figure above: Panel HMI570V device rear view and view from the side





182 x 140 x 49 163 x 118 ca. 600 g	
-20°C +60°C (without condensation) -30°C +80°C	
IP65 IP41	
connector with pin-marked pushers and 2 bolt flanges on side (cage clamp technology) for cross sections up to max. 1,5mm²	
24V DC (11 V 30V DC)	
50 mA 650 mA 2 W (typ.), 10 W (max.)	
< 3A	
5,7" (145mm) HMI570V/P: 320x240 Pixel (QVGA)	
TFT display with 16Bit colors analog resisitive touch screen	
VisuStage HMI570V/P	
al data CPUs	
Type V (HMI570V)	Type P (HMI570 P)
4 MByte Micro SD, up to max. 8 GByte	24 MByte Micro SD, up to max. 8 GByte
yes (accumulator-backed hardware clock)	
COM2: RS 485 (only physical - protocols on demand)	
	163 ca. 6 ca. 6 -20°C +60°C (wi -30°C . IP IP Connector with pin-marked pus (cage clamp technology) for cre 24V DC (11' 50 mA 2 W (typ.), 5,7" (1' HMI570V/P: 320x TFT display w analog resisitiv Visus HMI5 Type V (HMI570V) 4 MByte Micro SD, up to max. 8 GByte yes (accumulator-ba)

Control panel cut out

Dimensions

Cut out W x H (mm) 163 x 118 6 holes with D 4,5mm

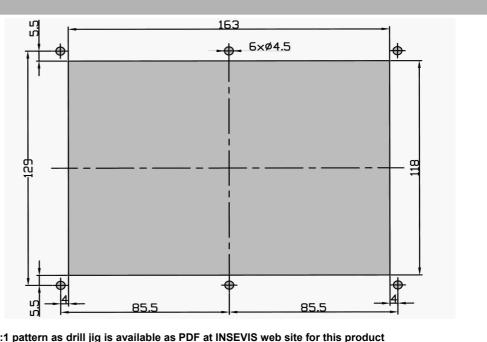
Ethernet (protocols)

Mounting depth ca. 49mm max.

Wiring outlet - RJ45: in the center to the right

- connector 2x16 to the bottom (rear view and
- horizontal mounting)
- RJ45: in the center down
 connector 2x16 to the left (rear view and vertical mounting)





ETHERNET: 10/100 Mbit (RFC1006)

An 1:1 pattern as drill jig is available as PDF at INSEVIS web site for this product Print it 1:1 and use it for marking the cut out.

TI_HMI5x0x_engl_Rev05



Ordering data devices		
Identification	Order-no.	Packaging unit
Touchpanel HMI570V	HMI570V-02	PU: 1 piece
Touchpanel HMI570P	HMI570P-02	PU: 1 piece

Ordering data of accessoires		
Identification / Order-No.	Identification / Order-No.	
Connector 2x8pin (bolt flanges) / E-CONS16-00	Micro SD-card 2GB (external memory) / E-MSD2-00	
Micro SD-card 4GB (external memory) / E-MSD4-00	Micro SD-card 8GB (external memory) / E-MSD8-00	

Qualified personnel

All devices described in this manual may only be used, built up and operated together with this documentation. Installation, initiation and operation of these devices might only be done by instructed personnel with certified skills, who can prove their ability to install and initiate electrical and mechanical devices, systems and current circuits in a generally accepted and admitted standard.

Manuals, sample programs

Additional documentation by manuals is available as well sample applications at the download area of www.insevis.com in English language for free download.

Copyright

This and all other documentation and software, supplied or hosted on INISEVIS web sites to download are copyrighted. Any duplicating of these data in any way without express approval by INSEVIS GmbH is not permitted. All property and copy rights of theses documentation and software and every copy of it are reserved to INSEVIS GmbH.

Trade Marks

INSEVIS refers that all trade marks of particular companies used in own documentation are reserved trade marks are property of the particular owners and are subjected to common protection of trade marks.

Disclaime

All technical details in this documentation were created by INSEVIS with highest diligence. Anyhow mistakes could not be excluded, so no responsibility is taken by INSEVIS for the complete correctness of this information. This documentation will reviewed regularly and necessary corrections will be done in next version. With publication of this data all other versions are no longer valid.

Disposa

Do not throw old appliances in the household waste! In the interest of environmental protection, old appliances must be collected separately from unsorted municipal waste. You can find out more about the proper disposal / return of your old appliance at www.insevis.com/disposal.

Attention: The deletion of personal data on the old devices to be disposed of is the responsibility of the end user.

With publication of this information all other versions are no longer valid.

INSEVIS Gesellschaft für Systemelektronik und Visualisierung mbH • Am Weichselgarten 7 • D-91058 Erlangen